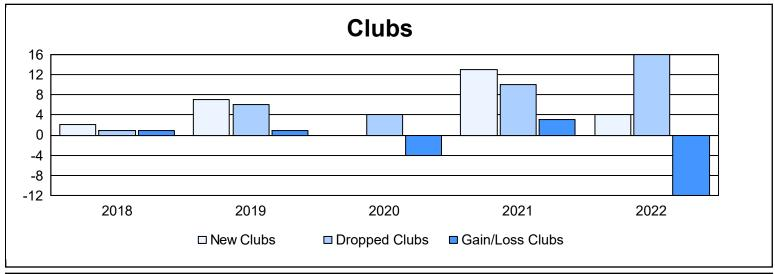
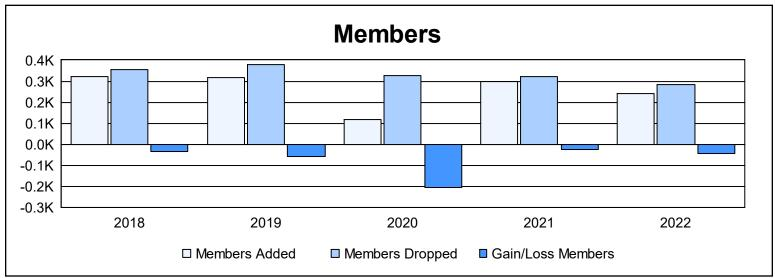
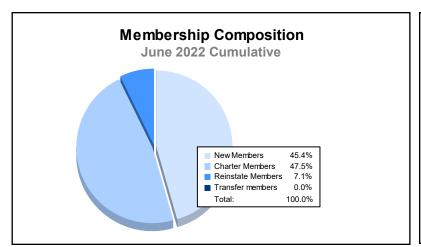
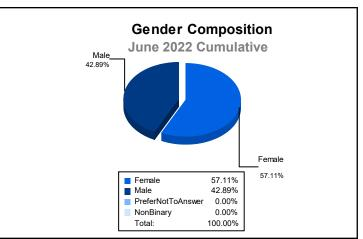
District B 8 As of June 2022 Cumulative

Year	New Clubs	Dropped Clubs	Gain/ Loss Clubs	New Members	Charter Members	Reinstate Members	Transfer Members	Total Member Added	Total Members Dropped	Gain/ Loss Members
2017-2018	2	1	1	181	79	44	16	320	354	-34
2018-2019	7	6	1	147	156	14	1	318	378	-60
2019-2020	0	4	-4	65	20	28	6	119	327	-208
2020-2021	13	10	3	122	148	25	3	298	323	-25
2021-2022	4	16	-12	109	114	17	0	240	284	-44
Average	5	7	-2	125	103	26	5	259	333	-74









MBR0065 Page 2 of 2 10/11/2022 7:46:43AM